

# 50 years of Superconducting Magnets for Physics Research and Medicine

#### Herman ten Kate

- Kamerlingh Onnes and magnets
- Understanding superconductors
- From materials to magnets
- Examples of Applications:
   Lab magnets, NMR, MRI, Accelerators, Fusion, Maglev
- Conclusion




### Disappointing first magnets

Kamerlingh Onnes had a vision to build a 100 kGauss magnet

3rd International Congress of Refrigeration, Chicago in 1913



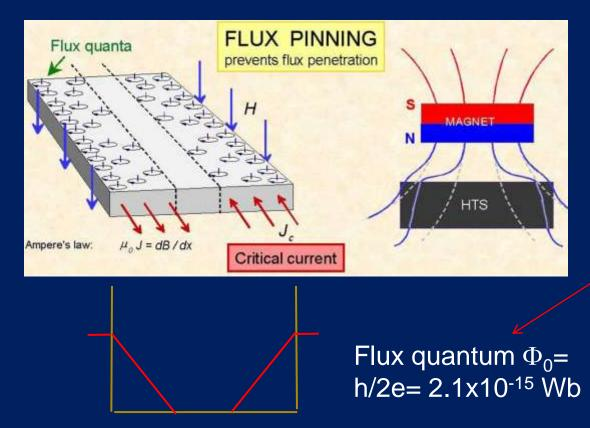
Element	T <sub>c</sub> (K)
AI	1.20
Hg	4.15
Mo	0.92
Nb	9.26
Pb	7.19
Та	4.48
Ti	0.39
V	5.30
Zn	0.88




"The 10 T magnet project was stopped when it was observed that superconductivity in Hg and Pb was destroyed by the presence of an external magnetic field as small as 500 Gauss (0.05 T)."

Ambitious goal of making the first superconducting magnets from elements fell flat....., and it took 40 years to understand, 1960s

### Flux lines and Flux pinning





Maxwell: rot  $B = \mu_0 J = \mathbf{J}c$ 

Need a gradient in B to carry a current And a very high gradient in a good superconductor for magnet application Fig. 2. Flux line lattice on the surface of a lead-4at<sup>/k</sup> in dium rod at 1.1<sup>o</sup>K showing a high density of defects in the flux line lattice (A: Hole, B: Flux line dislocations).

Observation of real flux lines in Pb-4at%In in 0.3T magnetic field, clusters of Co particles showing lattice of flux quanta

### Increase Flux pinning ---> raising Jc

Flux lines:

Are exposed to Lorentz force JxB, need to be pinned, otherwise they move, meaning dB/dt and thus losses, effective resistance!

Recipe:

Study the micro structure and fill the superconductor with pinning centers in a pattern that matches the flux line lattice -> high critical current

Precipitates in alloys



Microstructure of Nb-Ti

<sup>4 of 32</sup> Fine NbTi filaments in a wire

### Why to use superconductivity in magnets ?

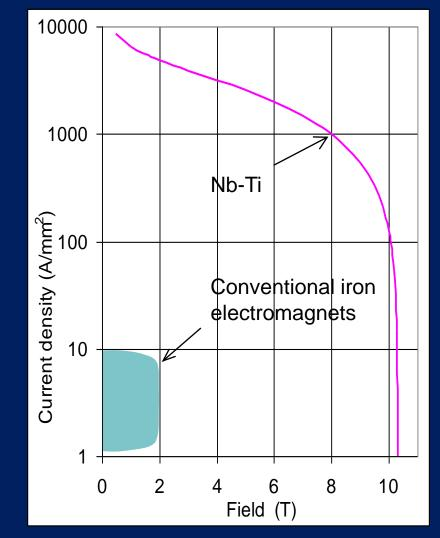
#### Use of zero resistance

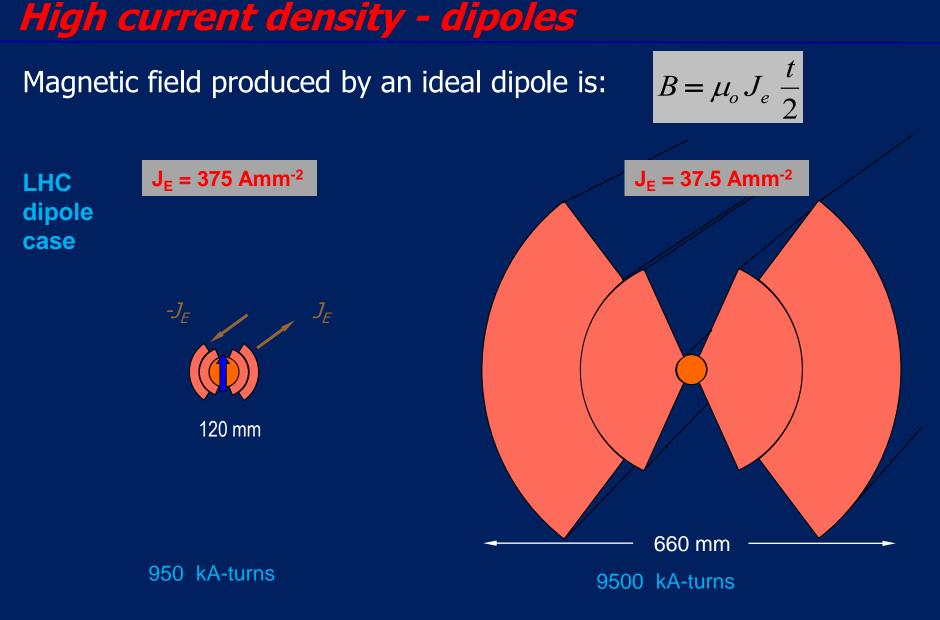
- no power consumption of coil, but pay for the refrigeration power
- use high current density, compact

#### Consequences

- lower running cost enabling up new commercial possibilities
- high current density
   --> smaller, lighter, cheaper, reduced capital cost
- higher magnetic fields feasible
   --> new research possibilities, new physics in high magnetic field

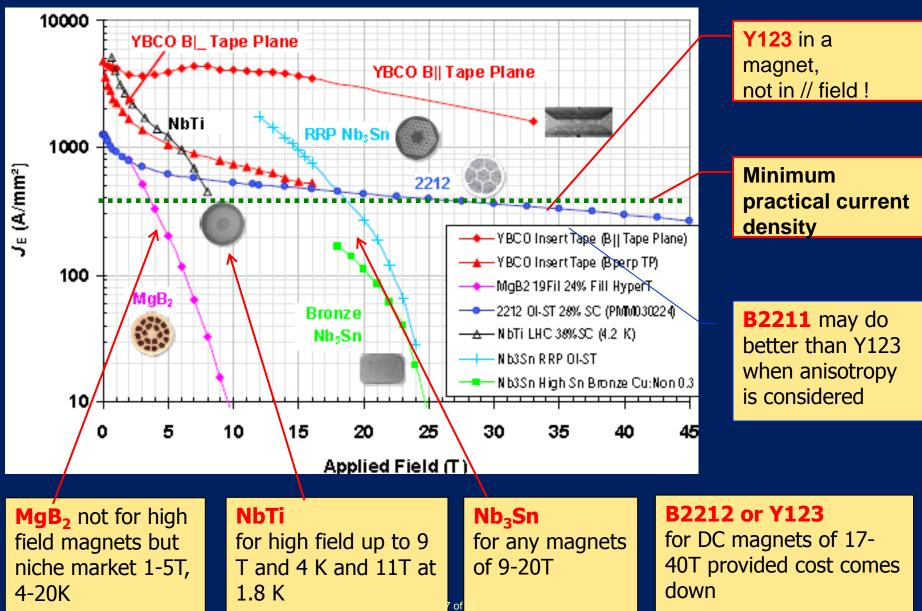
Steady magnetic field >2T in volumes of >1L



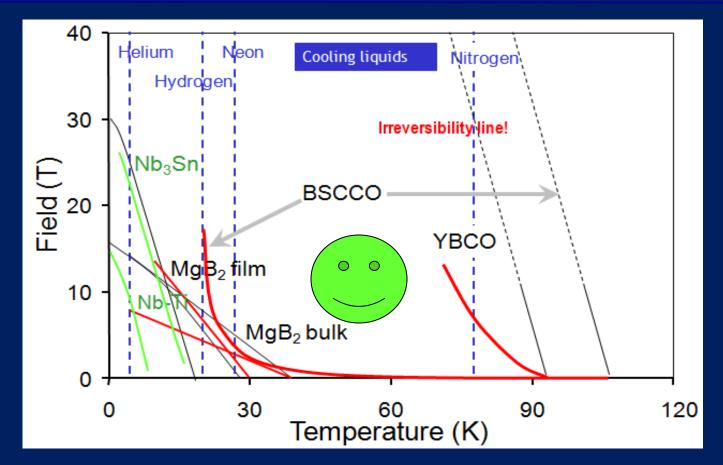


---> An LHC dipole is not be possible with normal conductors

#### Superconductors for magnets



### The unique opportunity of YBCO.....if.....



Today, the only superconductor enabling 1-20 T magnets to work at 40-60 K, free of He, conduction cooled, very stable

But how to make large high field magnets from 200 A tapes and how to get the material cost down from ~200 to ~5 €/kAm.....

### Why magnets require High Current and Cables

Magnetic field and stored energy

 $B \propto N.I$  $E \propto B^2.Volume$ Inductance $L \propto N^2$ 

- Need safe survival from a quench
- Energy dump within short time before conductor burns out
- --->Thus low N, high current I



Also  $I_{safe} \propto J.E/V_d$ , kV-range for  $V_d$ , with usual current densities this leads to 10-100 kA

Given strand currents of typically 100 to 500A, we need for large scale magnets multi strand cables of 20-1000 strands, No escape!

## Scaling $I_{safe} \propto J \times B^2 \times Volume$




0.0001 m<sup>3</sup> HF insert model ~ 200 A



2 m<sup>3</sup> MRI magnet 200-800 A @ 1-3 T, ~10 MJ




25 m<sup>3</sup> ATLAS solenoid 8 kA @ 2T, 40 MJ



50m<sup>3</sup> LHC dipole 12 kA @ 8.3 T



400 m<sup>3</sup> HEF detector magnet 20 kA @ 4 T, 2.6 GJ



1000 m<sup>3</sup> ITER magnets 40-70 kA @ 10-13T , 50 GJ

### High current conductors are requested

#### 200 A HTS tape


#### -2000000000-

no

#### 65000 A@5T Al-NbTi/Cu




yes



One cannot build large scale magnets from single NbTi-Nb<sub>3</sub>Sn-B2212-Y123 wires or tapes

We need superconductors that can be cabled and survive a quench!

#### From material to magnet



How to make performing multi-kA conductors that guarantee the magnet not to quench or degrade ?

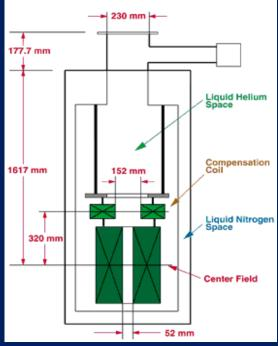
---> We need to understand and control the entire chain

- An under developed area of research, but essential to avoid surprises and degraded magnet performance
- Striking examples exist of missing understanding putting large projects at risk



## Application 1 : Lab magnets and NMR

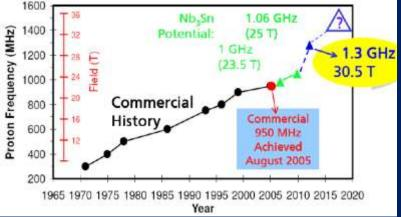
#### 20T Superconducting Magnet







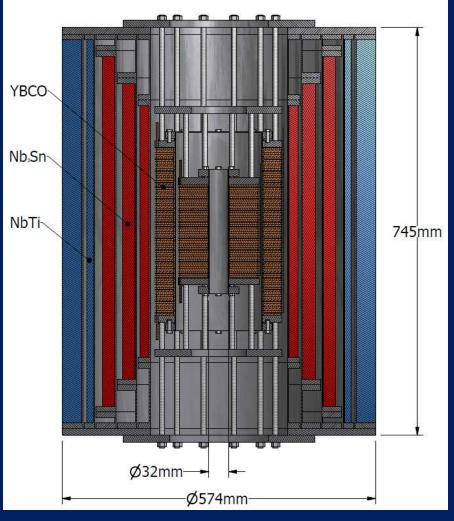
Market of laboratory magnets in many variants up to 20 T at 1.9 K NMR spectroscopy magnets up to ~ 22 T, 950 MHz Pushing up to 30 T using HTS



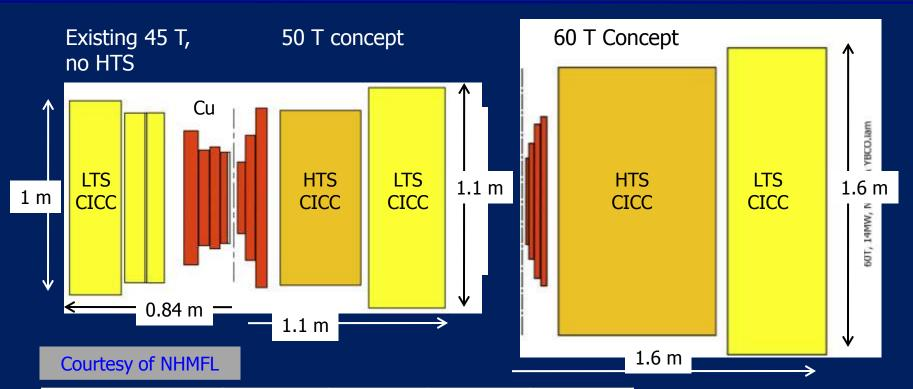
### New high field magnets as user facilities

- Beyond 20 T systems become too expensive for single labs and we move to user facilities
- A new and unique fully superconducting 32 T magnet user facility, YBCO insert pancake coils
- A nested HTS coil in an existing twin outsert of NbTi/Nb3Sn
- 172 A, 619 H, 9 MJ
- Under Construction at the NHMFL, test in 2013
- When successful, a real breakthrough

#### 32 TESLA SUPERCONDUCTING MAGNET



### Another challenge : towards a 60 T Hybrid



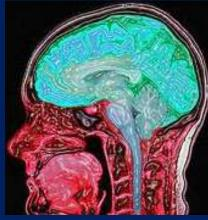
	Units	45 T	60 T	50 T
Insert Power	MW	30	14	14
Outsert Field	Т	14.2	43	28
Stored Energy	MJ	100	1100	230
Cold Mass	tons	10	95	24
Outer Dia	m	1.6	3.2	2.2
Length	m	1	1.62	1.1

Important initiative to push the HTS technology forward and solve practical coil construction problems

## **Application 2 : Magnetic Resonance Imaging**



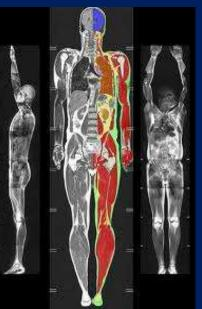




Medical NMR, MRI for diagnostics ~ 40000 units installed It works well due to High Quality NbTi and Persistent Mode Today standard are 1.5 T but mostly 3 T, actively shielded

- Functional MRI for brain research and treatment
- Real time MRI, filming
- Interventional MRI, surgery

Quest for higher resolutions, higher magnetic field, 7 and 9 T



### High-field MRI beyond 3T, 2 examples

9.4 T MRI magnet
90 cm bore and 54 tons
for brain research in combination with PET scanner, to study degeneration processes like Alzheimer and Parkinson decease

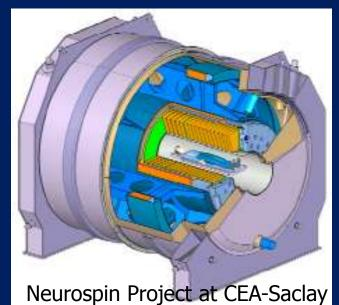


#### 11.75 T MRI magnet

at the limit of NbTi at 1.8 K 90 cm bore, 1.48 kA, 338 MJ 5.2 x 5 foot print, 132 tons Study of central nervous systems "from mice to humans"

Stretching MRI to the limits....





### 3 : Proton Therapy

Medical accelerators providing a p beam for tumor treatment


- 28 p-therapy centers in the world
- 8 operational/planned in Europe
- 2 Options:
- Large scale facility (like Comet)
- Single compact station (future)

Quest for high-field compact and cost efficient integrated units









Example PSI Switzerland, Comet synchrotron 250 MeV

Needs some time but could become the 2<sup>nd</sup> large scale medical magnet application of superconductivity

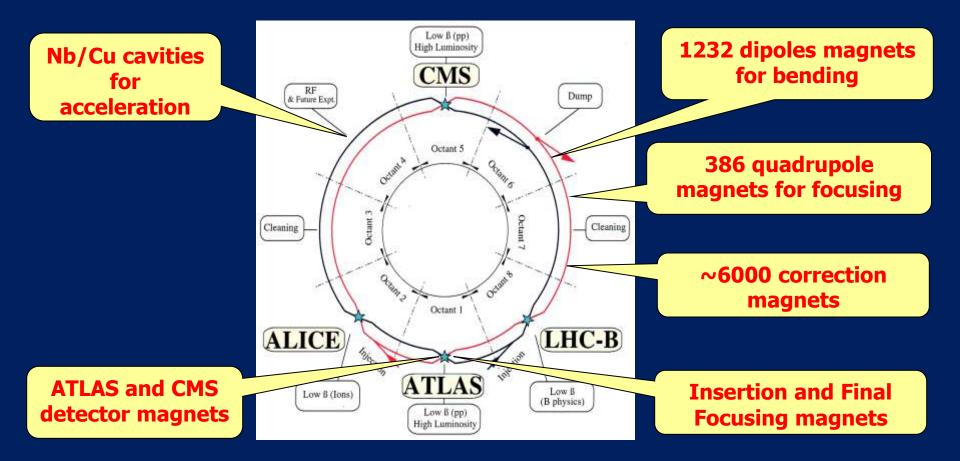
### 4 : Large Hadron Collider



14 TeV pp collider, a complex with more than 9000 superconducting magnets by far the largest superconducting system in operation

#### Superconductivity and HE Physics


The Large Hadron Collider could not be realized without exclusive use of superconductivity and high quality magnets

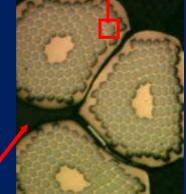


No Higgs without Superconductivity.....


### LHC : 7000 km of 12 kA NbTi/Cu cable





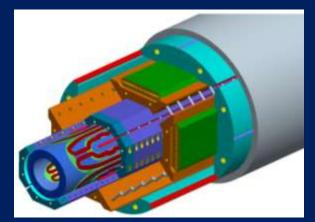


LHC type I cables NbTi/Cu 28 strands 15.1 mm wide  $I_c$  (1.9K, 9T) ~ 20 kA filament size ~ 5 µm

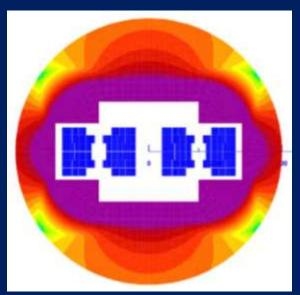


### LHC upgrade plans 2020-2040

- HL-LHC: Boosting the luminosity  $>5x10^{34}/cm^2s^1$  in 2022
- Nb<sub>3</sub>Sn preferred technology
   Some 20-30 11T class dipoles and final focusing quadrupoles are needed
- Modest number, still very challenging
- HE-LHC: doubling or tripling the collision energy in the LHC tunnel, >2035
  - Rule: E [TeV] ~ 0.3 x B [T] x R [km]
- Option 1: New generation of 15-16 T class Nb<sub>3</sub>Sn dipole and quadrupole magnets
- Option 2: Develop a hybrid NbTi-Nb<sub>3</sub>Sn-HTS dipole magnet for 20-25T
- Very challenging and good stimulus for R&D



Many models made by the US-LARP program



Design of 20 T dipole

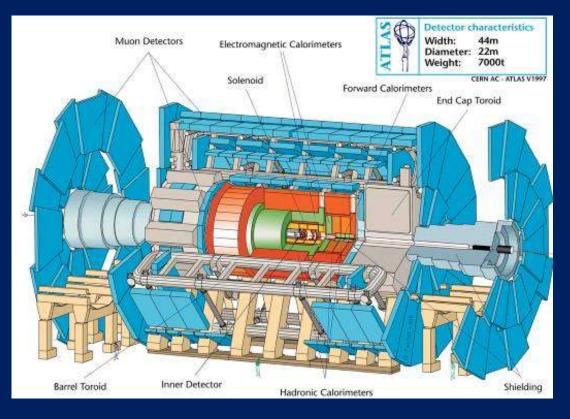
#### 5 : HEF Detector magnets, ATLAS

A Barrel Toroid, two End Cap Toroids and a Central Solenoid provide 2 T for the inner detector ~1 T for the muon detectors in blue

20 m diam. x 25 m length 1000 m<sup>3</sup> with field

170 t, 90 km superconductor 700 t cold mass 1320 t magnets

20.4 kA at 4.1 T1.5 GJ stored energy4.7 K conduction cooled




10 yrs of construction 97-07

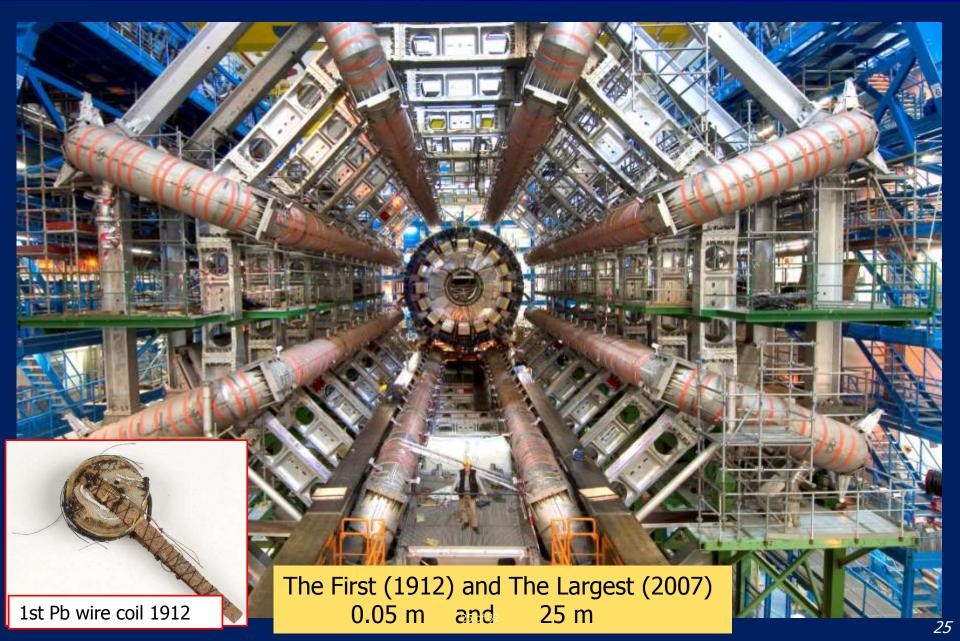
#### The largest trio of toroids ever built



## ATLAS in Amsterdam



#### The First and The Largest

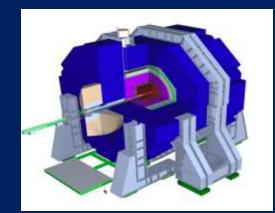


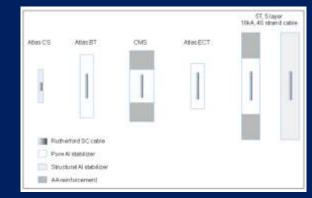
#### Next generation detector magnets

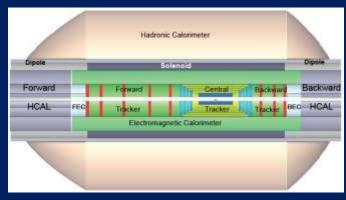
- Linear Collider (ILC/CLIC) detector magnet design show 6 T in a 6 m bore and 6 m length
- +2 T requires next generation of reinforced Al stabilized NbTi superconductors

 Alternatively CICC technology may be introduced for large scale detector magnets

 New LHeC detector proposed for proton-election collisions at the LHC medio 2030







### 6 : Base load e-power with fusion

#### Advantages

- Large scale and limitless fuel
- Available all over the world
- No greenhouse gases and safe
- No long-lived radioactive waste

#### Since 1979, worldwide

- 7 sc tokamaks (213 in total),
- 3-8 T on plasma

#### Recent superconducting machines:

KSTAR-Korea, EAST-China, SST1-India

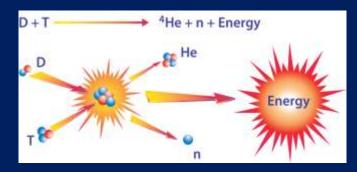
#### 2 under construction:

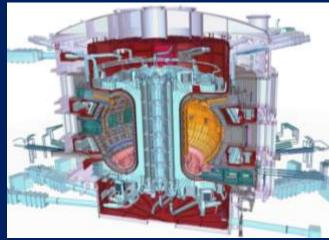
JT60SA and ITER

#### and

1 Wendelstein type W7X









#### ITER magnet system

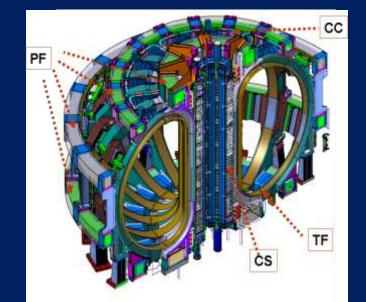
Major plasma radius 6.2 m 840 m<sup>3</sup> plasma and 15 mA current Fusion power: 500 MW

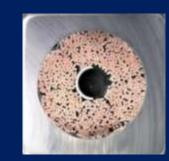
#### First results medio 2025

ITER: NbTi and Nb<sub>3</sub>Sn, no options DEMO design start soon, still NbTi & Nb<sub>3</sub>Sn

May be Bi-2212 or YBCO in production plants when multi-kA cables become available and cost has come down.....

System	Energy GJ	Peak Field	Total MAT	Cond length km	Total weight t
Toroidal Field TF	41	11.8	164	82.2	6540
Central Solenoid	6.4	13.0	147	35.6	974
Poloidal Field PF	4	6.0	58.2	61.4	2163
Correction Coils CC	-	4.2	3.6	8.2	85









#### Next steps towards a production plant

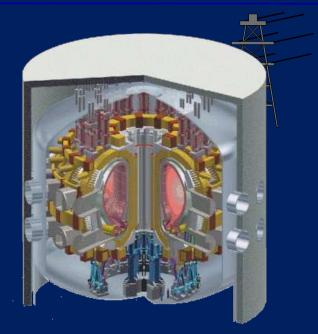


JT60-SA Superconducting



JET ~ 80 m<sup>3</sup> D/T ~16 MW<sub>th</sub>





ITER 800 m<sup>3</sup> ~ 500 MW<sub>th</sub>

DEMO ~ 1000 - 3500 m<sup>3</sup> ~ 2000 - 4000 MW<sub>th</sub>

#### We can not afford not to know if it works or not !

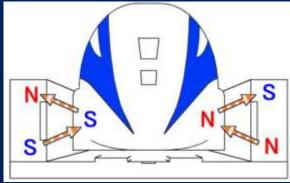
We are running out of time and have to accelerate

Utility companies should jump on this and get it done !

### 7 : Superconducting JR-MAGLEV in Japan

- JR-Maglev since 1969 pushed forward, records at 580 km/h, nominal 500 km/h
- Summer 2011 : Now first passengers track will be built, very important!
- From Tokyo via Nagoya (in 2027) to Osaka (in 2045) in 1h (now 2h25)

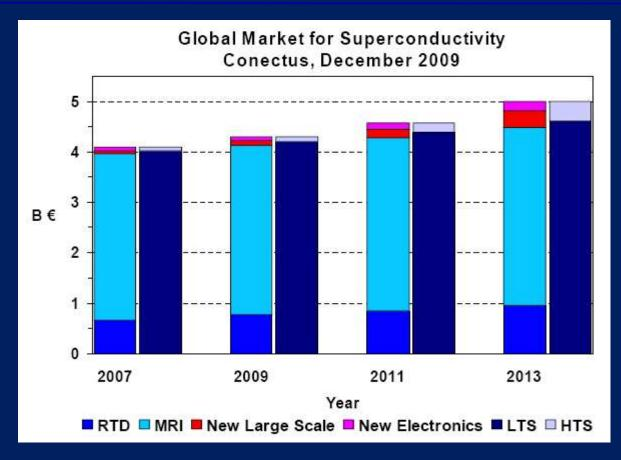








#### Market of superconductors



- ~ 4 B€/yr business, growing
- today dominated by MRI and Research Magnets, including NMR and accelerator magnets, >90 %
   and workhorse superconductors NbTi and Nb<sub>3</sub>Sn >90 %

#### Conclusion

Kamerlingh-Onnes' invention has given us unique new facilities in Science : High Field labs, NMR, High Energy Physics, Fusion in Medicine : MRI imaging and medical accelerators in Transport : Maglev in much more not presented



ICMC

EUCAS

ISEC

Superconductors are very successfully applied where no alternatives are present (magnets >2 T and in a large volume >1 L)

After 25 years of development HTS superconductors are available in km lengths and soon more, still a long way to go, but their properties are shiny and irresistible.....

However, investing in NbTi and Nb<sub>3</sub>Sn superconductor and magnet research should not be forgotten, as we need a better technology for the next generation magnets for accelerators and fusion