

# Nexans is paving the way for a superconducting electric world

ARNAUD ALLAIS / JUNE 14, 2022



8th International Workshop on Numerical Modelling of High Temperature Superconductors 14<sup>th</sup> – 16<sup>th</sup> June 2022, Nancy, France





# **HTS Solutions for Grids**

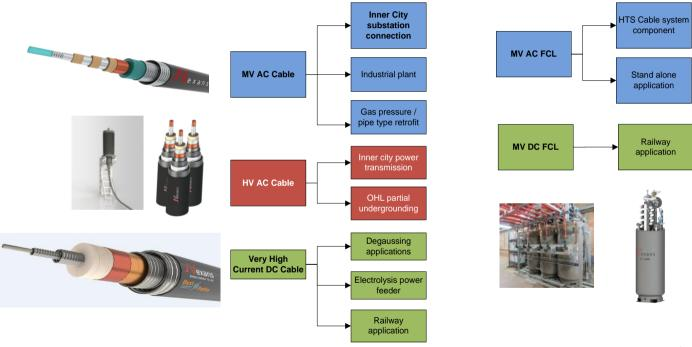
HTS Mod 2022 - Nancy - June 14-16 2022

2022 - Nexans Cryogenic and Superconducting Systems

3

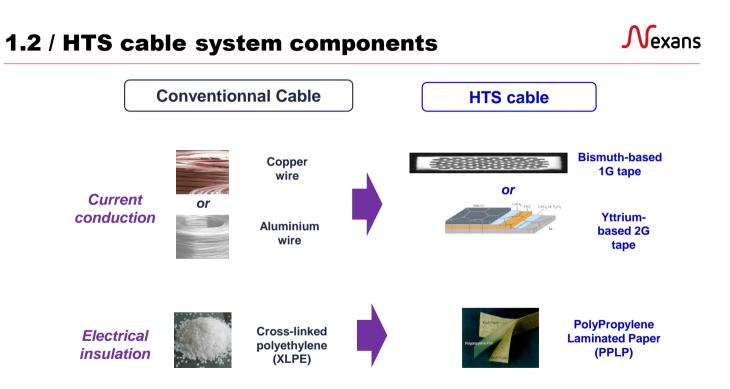
### **1.1/ Nexans HTS solutions**

Nexans



HTS Mod 2022 - Nancy - June 14-16 2022

2022 - Nexans Cryogenic and Superconducting Systems | 4



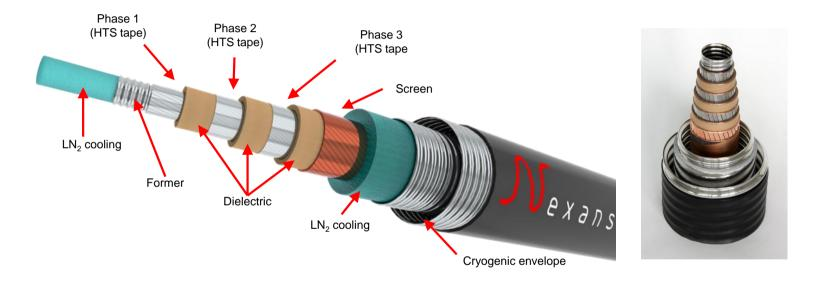
### **1.2 / HTS cable system components**

**Conventionnal Cable HTS cable Connections Terminations** Joints Joints **Terminations** Cryogenic envelope Corrugated inner tube 1 **Thermal** Low-loss spacer 2. Vacuum space (<10<sup>-5</sup> mbar) insulation Multilayer superinsulation Corrugated outer tube 5 Polyethylene jacket Liquid nitrogen cooling system


Nexans

2022 - Nexans Cryogenic and Superconducting Systems 6

# **1.1 / 3-phase cable design for MVAC applications** Mexans



### **1.2 / Cable phase design for HVAC applications**





### **1.2** HTS cables Technologies Readiness Levels

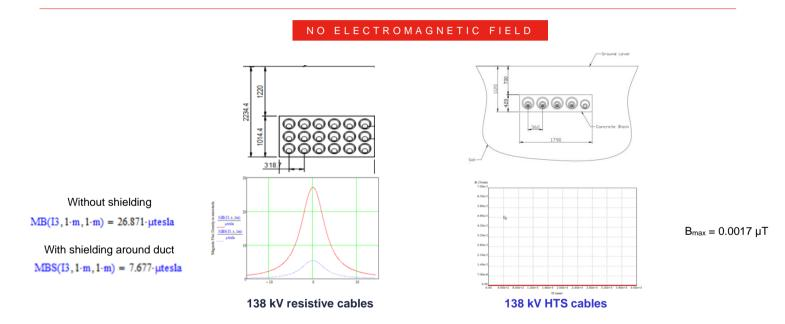
Nexans



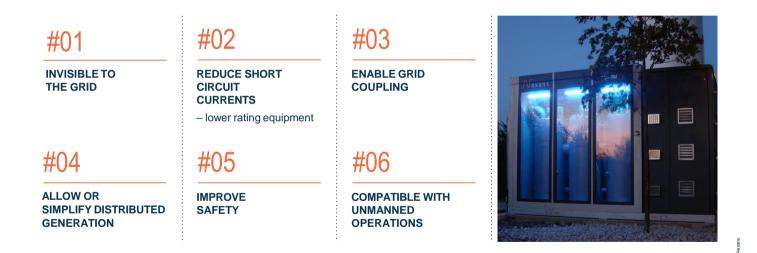
### ALL BRICKS ARE INDUSTRIAL

- Production of superconducting tapes (thin film coating of metallic tapes) are strongly pushed by demands for fusion and land superconducting cables.
- All processes for cable core manufacturing are the same as for HV submarine conventional cables (tape stranding, paper or PPLP dielectric lapping – no limitation in length).
- Flexible cryostats are widely used for spatial (liquid oxygen and hydrogen) and energy markets (LNG, hydrogen). They have been manufactured for more than 40 years and can be continuously produced around the cable core.
- Cooling stations above 100 kW@ liquid nitrogen temperature are produced in series and currently installed on decks of LNG tankers

# **1.2** | HTS cable benefits – Compacity / Neutrality Mexans



### **1.3** HTS Resistive FCL - Unique Benefits



### **1.3 HTS Resistive FCL** - Characteristics

### FAST

- Reacts in <2msec
- Ensure voltage stability during fault

### AUTOMATIC

- No external trigger necessary
- Self-recovery

#### **WEAR-FREE**

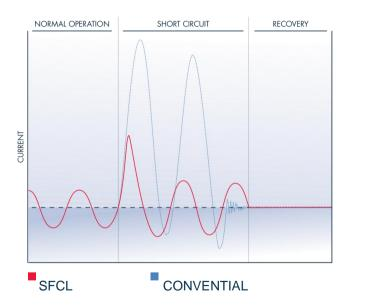
- Service only required to maintain cooling

#### UNMANNED OPERATION:

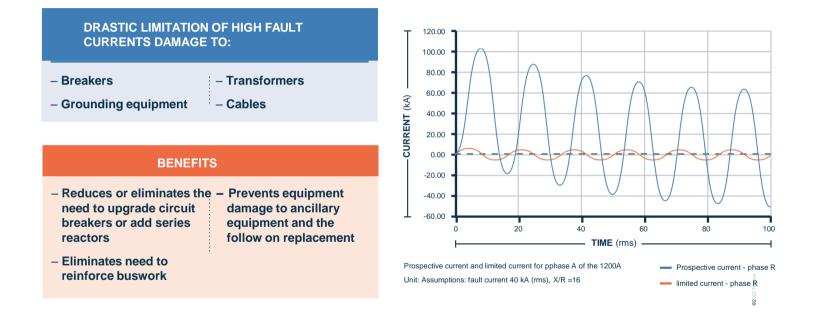
- No spare parts on site
- No action of operators required

#### PROTECTION COORDINATION:

 Does not impact existing protection



### **1.3** HTS Resitive FCL - Assets Life Extension

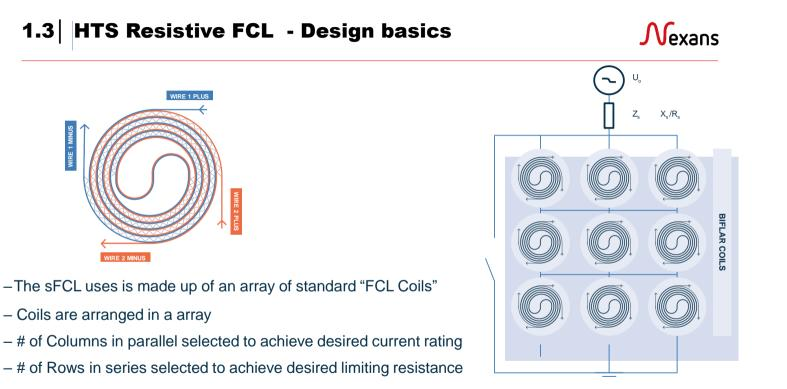


### **1.3** HTS Resistive FCL ranges





- Medium voltage fault-current limiters (6 kV 36 kV)
- → AC (16.67 Hz 60 Hz) or DC
- → Currents in the range of a few hundred A to 5kA
- → Different cooling options
- Limited current adjustable to customers' needs
- Operation monitoring
- → Installation, commissioning and service





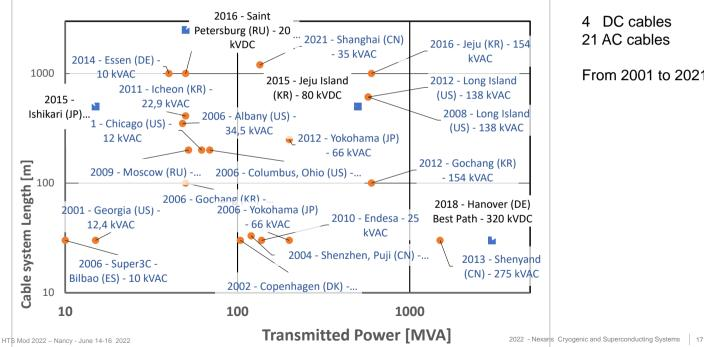
# 20 years of HTS systems in the grid

HTS Mod 2022 - Nancy - June 14-16 2022

2022 - Nexans Cryogenic and Superconducting Systems

16

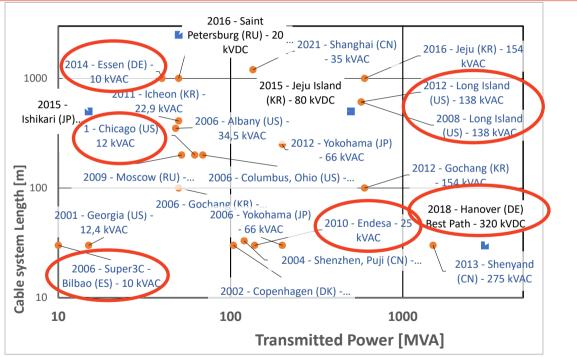
# Map of HTS cable projects in the world



DC cables 4 21 AC cables

From 2001 to 2021

### **Focus on Nexans HTS cable projects**



HTS Mod 2022 - Nancy - June 14-16 2022

<sup>2022 -</sup> Nexans Cryogenic and Superconducting Systems 18

# **COMED - MVAC**

- 200-meter 12 kV, 3 kA (62 MVA) HTS cable system
- Commissioned in ComEd substation during summer 2021
- Demonstrator preparing the connection of downtown Chicago substation through a highcapactity 5 km HTS loop at 12 kV













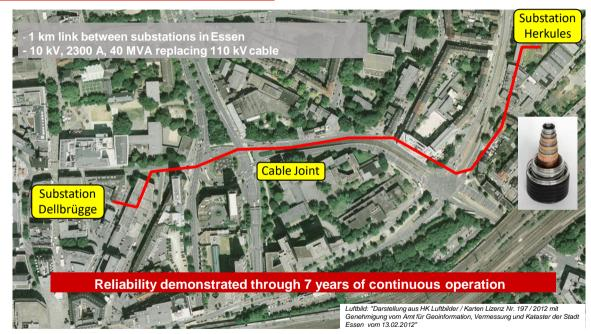
Nexans

2022 - Nexans Cryogenic and Superconducting Systems | 19

HTS Mod 2022 - Nancy - June 14-16 2022

### **AMPACITY MVAC project**





### **AMPACITY** cable installation





2022 - Nexans Cryogenic and Superconducting Systems

### LIPA HVAC project in Long Island

- Cable connected to Long Island Power Authority Grid
- 600 m HTS cable system
  - 138 kV, 2,4 kA ~ 574 MVA
  - Specified fault current of 51 kA during 200 ms
- Cable pulled in HDPE pipe
- Worlds first HTS cable operating at transmission voltage level







### **European HVDC development project BestPaths**









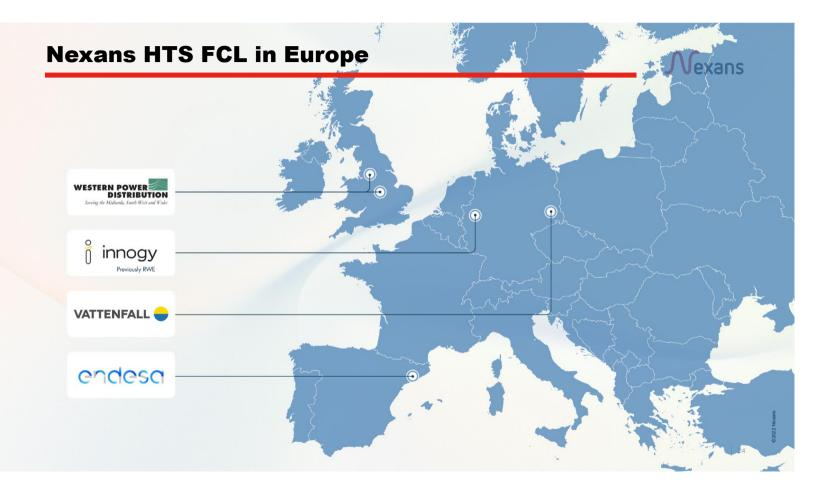
Cable core



The production of 3 nuclear reactors can flow through this cable

HTS Mod 2022 - Nancy - June 14-16 2022

2022 - Nexans Cryogenic and Superconducting Systems





### Take away from past FCL projects



### What we learnt

- Liquid nitrogen cannot always be treated as network losses and reinvoiced to customers. Making it uncompatible with grid operator business model.
- The continuous supply of liquid nitrogen by trucks creates some logistics and environemental impacts that make the model unsustainable in urban areas.



### **Trends for next projects**

- In the future cryo-refrigerators are the prefered solutions.
- Need to improve cooling system efficiency and maintenance., especially for the range 1 to 5 kW@77K
- Production of liquid nitrogen from the air with a good level of purity (better than 99.5%)

Vexans 2022 - Nexans Cryogenic and Superconducting St



# **BAREAT STEPS**

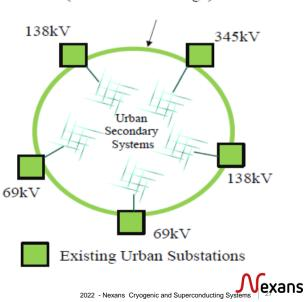
HTS Mod 2022 - Nancy - June 14-16 2022

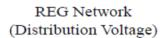
2022 - Nexans Cryogenic and Superconducting Systems

# **3.1 / COMED next phases**

# **Targets of REG Networks using HTS cables**

- REG Networks provide resiliency by creating grid redundancy
- REG Networks connect urban substations on the distribution side, effectively reinforcing the transmission system
- REG Networks provide high capacity, distribution voltage connections with minimal footprint, civil work and permitting
- Approach is independent of **transmission voltage levels**, but compliments the existing transmission system

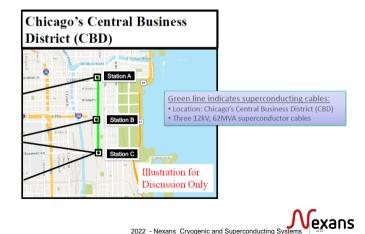




### **3.1 / Resilient Electric Grid (REG) Case using HTS** cables in Chicago Central Business District

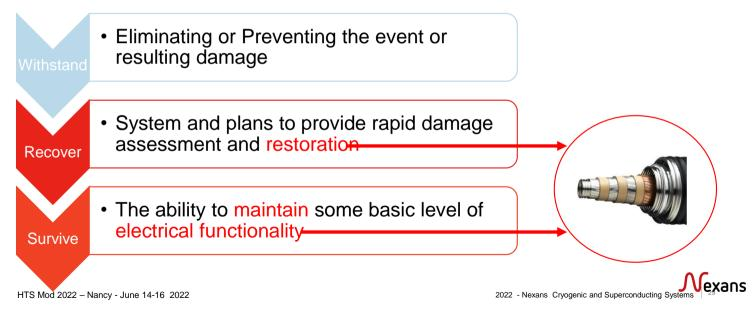
Intended to Provide Greater Resilience with Lower Cost and Less Disruption Expected to increase reliability in the heart of the Chicago central business district

- **Two stations** are radial substations, served from 69kV sources. **One station** is looped at 138kV.
- Project intended to loop together all three substations into a network, increasing reliability and resiliency for all to N-3.
- Expected to be far less disruptive to the downtown core area than conventional transmission upgrades:
  - No additional high voltage transformation
  - No significant infrastructure construction
  - > No land acquisition for substation expansion



# 3.1 / How can HTS cables increase the network resiliency?

There are many variations of what resiliency means, but fundamentally they all encompass the following three areas:



Mexans

### **3.2 HTS solutions for Railways infrastructures**

- SNCF constitutes a key customer for HTS cables and fault current limiters (FCL)
  - Technical team open to innovation
  - Partially-urban high-current MV network, both AC (25 kV) and DC (1500 V)
  - Facing strong challenges owing to increasing passenger traffic, over-used equipment, global warming leading to higher summer temperatures
  - Reference for addressing the world-wide railway infrastructure market
- > Paris Montparnasse station
  - 200 000 passengers on working days and 750 trains per day on 28 tracks
  - Several electric breakdowns in the last years, including a blackout in July 2018 caused by a transformer on fire in the Issy-les-Moulineaux substation feeding Montparnasse

### Launching of **SuperRail** Project to secure supply of Montparnasse thanks to HTS cables



**M**exans





### **3.2 Focus on SuperRail Project**



	Consortium agreement with SNCF Réseau
Set-up	Industrial partners
	and academics
Main deliverable	Two 80-meter 1500 V DC, 3500 A HTS cables
Contracting scheme	Semi-turnkey : conception, cable system supply, installation, pulling and commissioning

### 3.2 / SuperRail objectives

Nexans

### ENABLE TRAFFIC INCREASE IN PARIS MONTPARNASSE

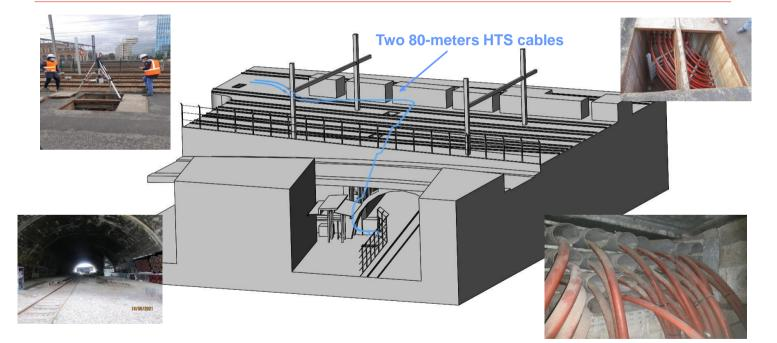
- Bring power to Montparnasse tracks using pipes embedded in an old bridge
  - · Copper cables cannot transport the required power through the existing pipes
  - Only HTS cables can meet this goal
- Develop the French academic expertise and industry on HTS technologies
  - Involvement of Centrale Supélec and Université de Lorraine
  - Cable core manufacturing in Bourg-en-Bresse (in addition to the usual development Calais)
  - Cooling system developed by Absolut System
  - Prototype loop testing in SNCF laboratory in Vitry-sur-Seine
- > Anticipate the master plan for reinforcing the SNCF network



### World's first HTS cable in a railway grid !

### **3.2 / SuperRail cable track**





HTS Mod 2022 - Nancy - June 14-16 2022

### **3.3** MVDC HTS cables for offshore wind farm

Nexans



### 3 MAIN DRIVERS HIGHLIGTED BY TSO

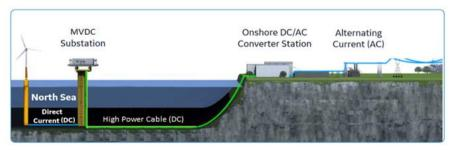
- MVDC is naturally present in the energy conversion chain of offshore wind mill
- Superconducting cables can transport very large DC currents with no electrical loss
- Expected drastic reduction of footprint on the offshore platform (only switching station, no need for large transformer)

### **3.3** MVDC HTS cable - Expected performances



### KEY PERFORMANCES

- ✓ At 50 kV DC, offshore power links of 1 GW/per dipole are being considered , meaning a current of 10 kA DC requiring a section of 50 mm<sup>2</sup> of superconducting tapes
- ✓ Very limited right of ways at cable landing (trench of 1 meter) with no thermal or electromagnetic impacts
- ✓ Low overall losses = ~1 MW/GW transmitted over 10 km
- Only cryostat thermal losses in the range of 2 to 3 W/m (4 cryostats in // for 2 monopoles of 500 MW)
- A cryogenic cooling station (TBF 1050) is consuming 12 W of electricity in order to evacuate 1 W in cryogenic conditions



### 3.3 MVDC HTS cable - What has to be developped ?

Nexans

### DEVELOPMENT STEPS REQUIRED

- □ For the superconducting cable system :
  - For cable length above 30 km = Intermediate Offshore platform for cryogenic cooling/pumping station,
  - Superconducting cable riser
  - Submarine joint
- □ For wind farm system components :
  - Output at 50 kV DC for wind mills
  - □ High current conversion ( > 10 kA) station in the land power substation (PCCT)

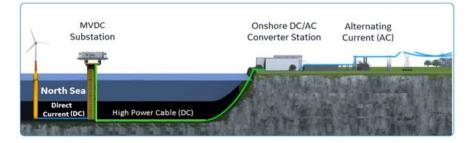
# 3.3 Key benefits of MVDC HTS cables

Nexans

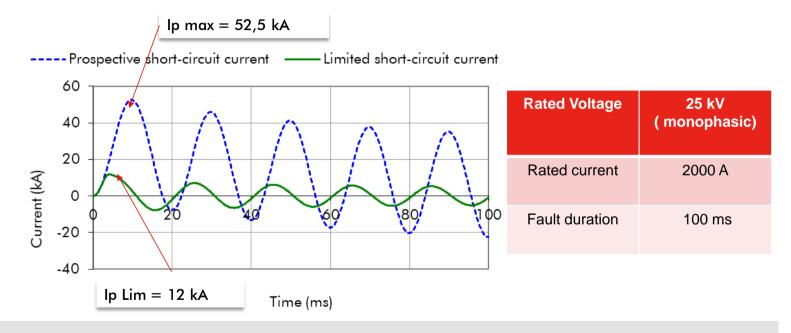
Offshore wind farms can benefit from superconducting cables through

- Lower losses, especially for system of 1 GW or more
- Reduced offshore foot print
- Smaller cable landing area





# **1.4 / Application of HTS FCL in Railways Networks** Mexans



HTS Mod 2022 - Nancy - June 14-16 2022



### **1.4 / Status of on-going FCL projects**

### **Distribution grid**

**<u>Europe</u>** = Numerous pilot and studies in the last 10 years but grids are not yet enough saturated to require FCL.

<u>US</u> = Simulations of future upgrade scenario of city center sub stations shows that FCL could save up to 100 MW of supply power in case of fault.

### **Railways networks**

Nexans

### Short term pilot : :

- Increase of high-speed train traffic
- Transformer and breaker protection

#### Long term prospective : :

- 25 kV Transformer cost reduction
- Increase of supplied power by 1500 VDC stations



# Need for a new modeling approach in industry

HTS Mod 2022 - Nancy - June 14-16 2022

2022 - Nexans Cryogenic and Superconducting Systems

40

# Status of modeling for grid HTS solutions

Nexans

The aim of actual modeling activities for HTS cable and FCL is- to make sure that the superconducting systems are :

- designed to answer to customer specification
- safe during operation (fault events)

The questions raised by customers on the everyday life of HTS system show that we have to go further to use the full potential of supercondcutors :

we need to model the full dynamic of the system all along the differents life cycles (cooling down, warming up, recovery after fault...), expecially including the cooling system capacities and control

# **Need for dynamic models in HTS applications** Mexans

### Transient models of FCL :

- Adabatic/Electrical FCL behaviour
  - Resistance as a function of dissipated energy
  - For a range of designs to be defined with customers (library)

.....to be associated with an active use of cooling system especially in recovery phases.

### For HTS cable + cooling system :

Full Transient thermal model in order to optimize :

- Cooling down
- Warming up
- recovery after fault
- .... other events brought by customers

# **Goals of Twin models of HTS systems**

Nexans

Dynamic Models of HTS cable or FCL with their associated cooling system aiming at :

- developing and deploy automation programs for HTS systems
- giving planners models to anticipate the impacts of the integration of HTS solutions in the grid
- evaluating energy consumption and carbon footprint related to real load curves in HTS systems life cycles

HTS Mod 2022 - Nancy - June 14-16 2022



# Conclusion

HTS Mod 2022 - Nancy - June 14-16 2022

2022 - Nexans Cryogenic and Superconducting Systems

44

### Conclusions



- HTS cables and Resistive Fault current Limiters are mature technologies, industrially produced
- HTS solutions answer to the challenges of energy transition in city centers where space is limited, and civil works are very disruptive :
  - > To secure and reinforce distribution grid
  - > To increase Train/Tram/Metro traffic, and e-mobility in general in the future
- Modeling is a powerful way for HTS solutions to be considered by planners and engineers at the very early stage and make possible projects of grids expansion or reinforcement that are not possible or very disruptive with conventional technologies.