Design, Construction and Testing of a Large Aperture High Field HTS SMES Coil

R. Gupta, M. Anerella, P. Joshi, J. Higgins, S. Lakshmi, W. Sampson, J. Schmalzle, P. Wanderer

MT #24

Seoul, S. Korea

Oct 19, 2015



qrp



Superconducting Magnet Division



 Strategy for HTS based Superconducting Magnetic Energy Storage (SMES) Systems
 Design, Construction and Testing of SMES Coil
 Ground Breaking Results
 Summary – take away for future

>Acknowledgment



Superconducting Magnet Division

SMES Options with HTS

- High Temperature Option (~65 K): Saves on cryogenics (Field ~2.5 T)
- High Field (~25 T) Option: Saves on Conductor (Temperature ~4 K)

Significant attempts:

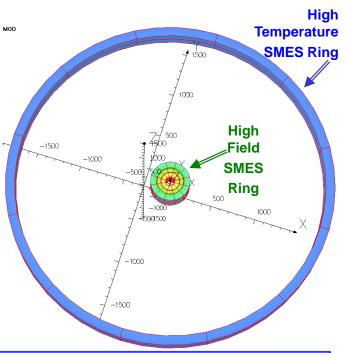
LTS: 5 T, 4 K (BPA, USA) HTS: Medium field, high temperature

Cost analysis of HTS option:

Presently, conductor cost dominates the cryogenic cost by an order of magnitude

High field 4 K HTS could be game changer:

- ✓ Very high fields: 25-30 T (E α B²)
 - Only with HTS (<u>high risk, high reward</u>)



Also interesting: Medium field, medium temperature option (depending on the application and the future cost of HTS)

High Field HTS SMES Coil R. Gupta, ..., BNL

Seoul, S. Korea

Oct 19, 2015



Superconducting Magnet Division

Cost Considerations of HTS SMES for GRIDS

For large applications, amount of HTS used drives the cost. To reduce YBCO cost:

- Design for field favorable direction (torus)
- Develop high field technology
 - > In HTS, critical current falls slowly
 - Energy increases rapidly (as B²)

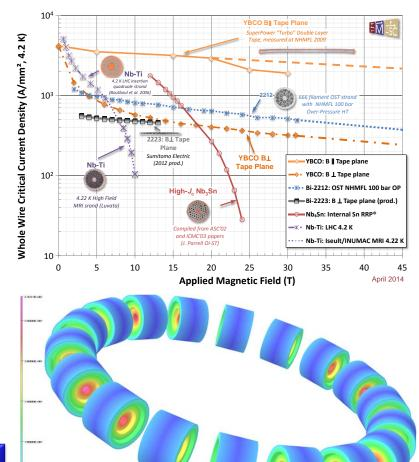
25-30 T large bore magnets would be really interesting but

High field HTS magnets pose huge challenges

- Large stresses
- Quench protection
- New conductor

Nothing like this has ever been done before !

High Field HTS SMES Coil R. Gupta, ..., BNL



Seoul, S. Korea

Oct 19, 2015



Superconducting Magnet Division

High Field HTS SMES Coil

Unique Opportunity

... ARPA-E's mission is to catalyze and accelerate the creation of transformational energy technologies by making high-risk, high-reward investments in their early stages of development

Such missions provide a unique opportunity

> Even partial success breaks new grounds

ARPA-E: Advanced Research Project Agency - Energy

Seoul, S. Korea

Oct 19, 2015

5

MT #24

R. Gupta, ..., BNL

Superconducting Magnet Energy Storage System with Direct Power Electronics Interface

Project Goal:



- Competitive, fast response, grid-scale MWh superconducting magnet energy storage (SMES) system
- Team member major contributions:
 - > ABB: Power electronics, Lead
 - BNL: SMES coil and Superconducting switch
 - SP: 2G HTS manufacture and improved production
 - > UH: Wire manufacturing process research







Seoul, S. Korea



6

Oct 19, 2015

High Field HTS SMES Coil R. Gupta, ..., BNL





Superconducting Magnet Division Focus of the Presentation

Technology for High field HTS SMES coil

– Design, construction and test results

□ For economic viability of a large scale energy storage system, cost of HTS must come down significantly

The technology developed and demonstrated as a part of this project could already be applied to special purpose storage system and other applications


High Field HTS SMES Coil R. Gupta, ..., BNL MT 24 Seoul, S. Korea Oct 19, 2015 7



Superconducting Magnet Division

The Basic Demo Module

Aggressive parameters:



- Field: 25 T@4 K
- Bore: 100 mm
- Stored Energy: 1.7 MJ
- Hoop Stresses: 400 MPa
- Conductor: ReBCO

Amount of ReBCO used: >6 km, 12 mm wide Significant use of HTS in a high field application

High Field HTS SMES Coil R. Gupta, ..., BNL

BNL MT⁽²24

24 Seoul, S. Korea



Superconducting Magnet Division

Guiding Principles

- High strength ReBCO tape with advanced pinning (SuperPower)
- Co-wind with stainless steel insulating tape for high strength
 - Stainless steel insulation also helps in quench protection
- Subdivide structure to keep stress accumulation within limit
- Use copper discs for uniform cooling and to reduce thermal strain
 - Copper discs also help in rapid energy extraction after quench
- Advanced quench protection system
- Strong QA with several intermediate tests (R&D conductor)
 ✓ Each pancake was tested at 77 K
 - ✓ Intermediate high current 4 K tests

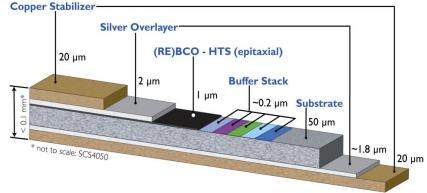
High Field HTS SMES Coil R. Gupta, ..., BNL MT 24 Seoul, S. Korea Oct 19, 2015 9



Superconducting Magnet Division **Conductor Specifications**

12 mm wide tape with Hastelloy substrate

Formal specs at 77 K
Informal specs at 4 K



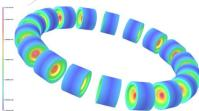
- Minimum I_c (@4K, 8T) : 700 A (irrespective of angle)
 - Significant variation in performance found

Cu: 65 µm and 100 µm

> Two values for electrical and mechanical grading

High Field HTS SMES Coil R. Gupta, ..., BNL MT 24 Seoul, S. Korea Oct 19, 2015 10





- In torus, field is primarily parallel in ends (higher I_c)
- In demo, outer coils are made shorter for that

<u>Coil winding adjusted for grading:</u>

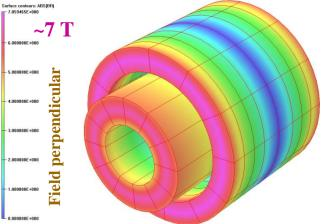
- \bullet Cu thickness in HTS tape (65 and 100 $\mu m)$
- \bullet SS tape thickness (65 and 100 $\mu m)$

(more copper in ends; more SS in center)


End Result : Improved performance

 \succ Reduced \mathbf{B}_{\perp} and better mechanical structure

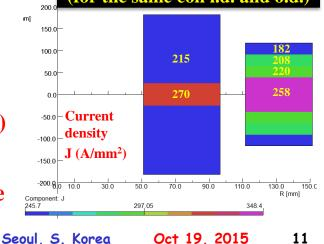
High Field HTS SMES Coil R. Gupta, ..., BNL



MT **12**4



Number of turns per pancake (for the same coil i.d. and o.d.)

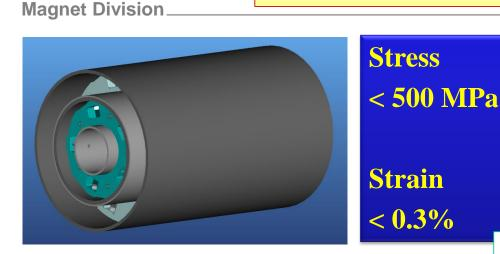


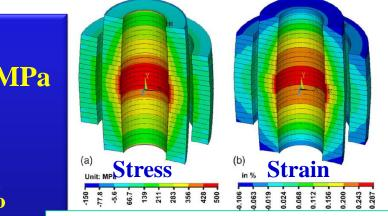
Design Optimization of Demo Module



Superconducting

Mechanical Structure





S.L. Lalitha and R.C. Gupta, "The Mechanical Design Optimization of a High Field HTS Solenoid"@ASC2014 Same principle as in PBL/BNL solenoid for Muon collider

- Stainless steel tubes to contain the hoop stress
- The magnet was radially divided in two coil layers (inner and outer) with stainless steel tubes in between to reduce stress build up
- Use high strength conductor ReBCO with Hastelloy substrate from SuperPower
- Co-winding with metallic insulation (Stainless Steel) rather than inorganic (Kapton) to increase the modulus of the coil
- Stainless steel thickness increased in the middle (high stress) area
- Parameters to keep the stress & strain (hoop and axial) below the conductor limit High Field HTS SMES Coil R. Gupta, ..., BNL MT (24 Seoul, S. Korea Oct 19, 2015 12



Superconducting Magnet Division_

> Coil Construction (and quality assurance)

High Field HTS SMES Coil R. Gupto

R. Gupta, ..., BNL

MT \$24

Seoul, S. Korea






Superconducting Magnet Division_

HTS Single Pancake





HTS is not a production conductor yet and it was treated that way

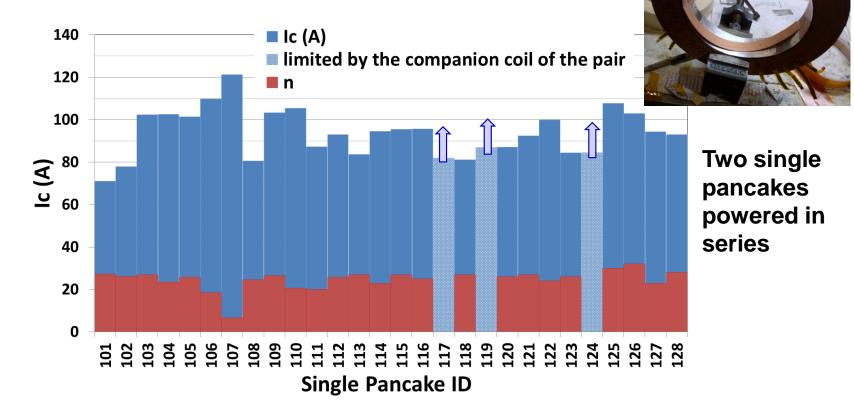
- Conductor inspected physically during the coil winding
- □ Each coil was tested at 77 K with many v-taps to find significantly lower performing sections, if any

High Field HTS SMES Coil R. Gupta, ..., BNL MT 24 Seoul, S. Korea Oct 19, 2015 14



Superconducting Magnet Division 77 K Test of a Series of Double Pancakes (inner)

Critical current (@1 µV/cm)



MT #24

High Field HTS SMES Coil R. Gup

R. Gupta, ..., BNL

Seoul, S. Korea

Pancakes with

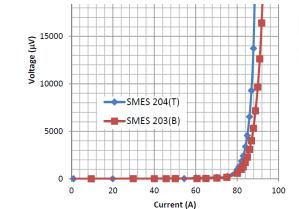
different Ic

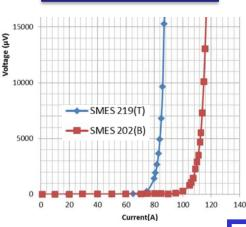


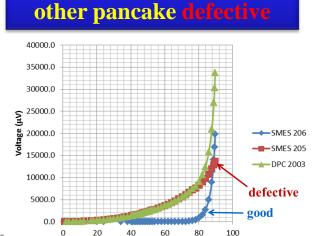
Superconducting Magnet Division_

Double Pancake 77 K Test Results (3 types)

Pancakes with similar critical currents (I_c)







One pancake good and the

 V-taps isolated the bad sections
 Importance of 77 K QA Test

Oct 19, 2015

16

Current (A)

High Field HTS SMES Coil R. Gupta,

R. Gupta, ..., BNL

3

2

1

0

0 20

Voltage (mV)

MT (24

Current (A)

40

→ (25-50) → (50-75)

60 80 100 120

Seoul, S. Korea



Superconducting

Magnet Division

High Current Intermediate Tests

High Field HTS SMES Coil R. Gup

R. Gupta, ..., BNL

MT (24

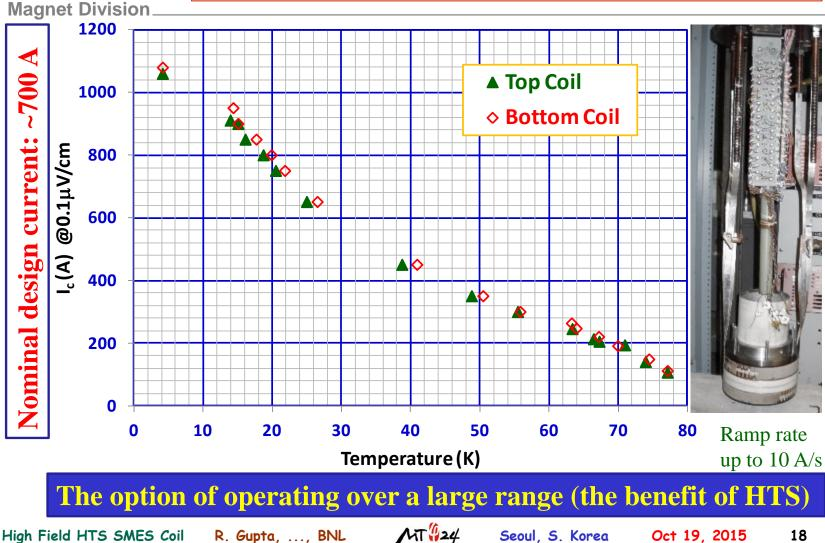
Seoul, S. Korea





Double Pancake Coil Test

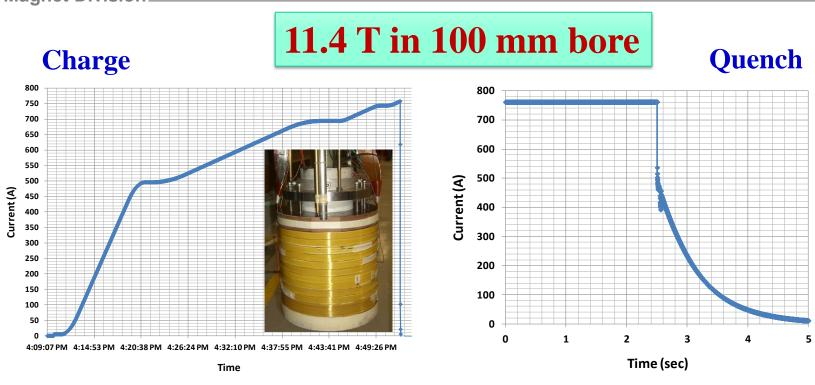






12 Pancake Coil Test

Superconducting Magnet Division_



- Energy (~125 kJ) extracted and dumped in the external resistor
- 77 K re-test (after quench) showed that the coil remained healthy

High Field HTS SMES Coil R. Gupta, ..., BNL


NL MT 424

Seoul, S. Korea Oct 19, 2015



Superconducting

Magnet Division



High Field HTS SMES Coil R. Gup

R. Gupta, ..., BNL

MT \$24


Seoul, S. Korea






Superconducting Magnet Division

Coils, Test Fixtures and Support Structure



Pancake coils: inner and outer 77 K Test Fixture for outer



High Field HTS SMES Coil R. Gupta, ..., BNL MT 24



Superconducting Magnet Division_


Special Considerations


- Tasks were challenging no such device with design parameters near this (25 T, 100 mm, new R&D conductor) ever built.
- The program was on the fast track (3 years) with a limited R&D and a limited funding.
- This was not a normal technology development program with a series of tests planned. Project limits permitted one attempt only.
- Conductor was showing a significant variation in properties. One weak link in over 6 km conductor had a potential of limiting the performance of the entire system.
- We installed additional current leads to electrically bypass a weaker performing coil, if needed. The idea was to demonstrate maximum achievable field in one test run with minor adjustments.



Inner and Outer Coils Assembled with Bypass Leads

Superconducting Magnet Division





Inner Coil (102 mm id, 194 mm od) 28 pancakes Outer Coil (223 mm id, 303 mm od) 18 pancakes

Total: 46 pancakes

High Field HTS SMES Coil R. Gu

R. Gupta, ..., BNL

MT (24 5

Seoul, S. Korea



Superconducting Magnet Division_

Final Assembly



Outer inserted over inner coil High Field HTS SMES Coil R. Gupta, ..., BNL



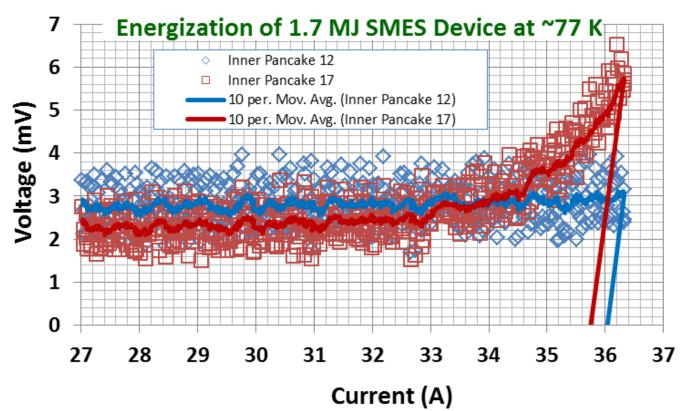
SMES coil in iron laminations MT (24 Seoul, S. Korea Oct 19, 2015 24



Superconducting

Magnet Division

Test of Quench Protection System at 77 K

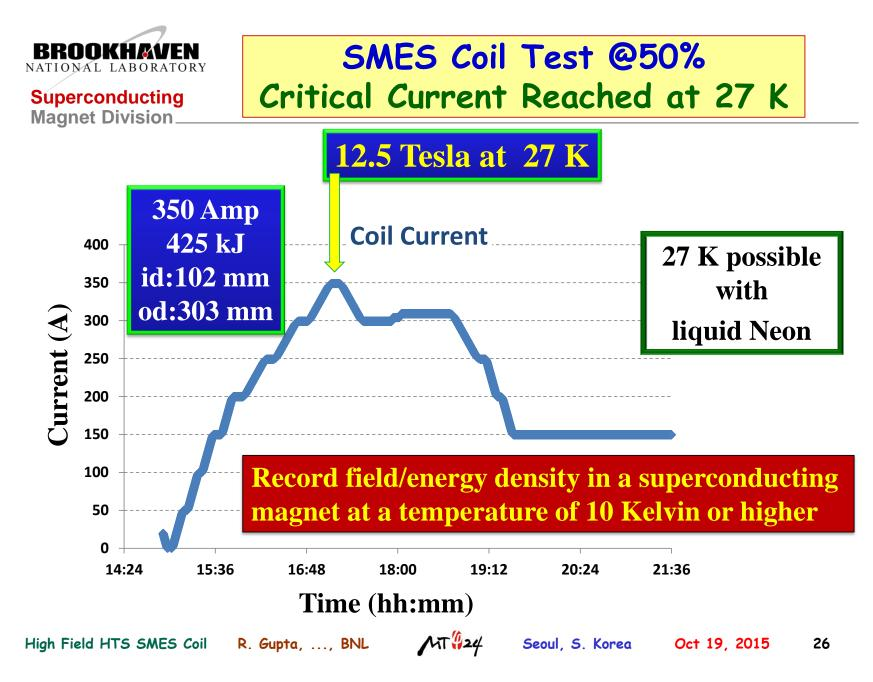


Power supply was shut off and energy extracted when the quench threshold reached. No degradation in coil performance observed

High Field HTS SMES Coil R. Gupta, ..., BNL

.., BNL MT 424

C Seoul, S. Korea Oct 19





Superconducting Magnet Division_

An Incident During the Test

- The ambitious design goal was: 1.7 MJ at ~700 A with 25 T at 4 K.
- We ramped the unit several times between 20-80 K. The test run at 350 Amp 12.5 T at 27 K was already a record demonstration.
- During one such tests, the system tripped due to a data entry error at ~165 A – well below the current the coil was powered earlier.
- This trip resulted in arcing between two current leads in the inner coil and some damage. This was not part of the normal magnet construction. These leads were added to bypass weaker coil.
- The issue is not related to the high field HTS SMES technology.
- The coil still has the potential to reach higher fields after repair. High Field HTS SMES Coil R. Gupta, ..., BNL MT (24 Seoul, S. Korea Oct 19, 2015 27



Superconducting

Magnet Division.



High Field HTS SMES Coil R. Gu

R. Gupta, ..., BNL

MT (24

Seoul, S. Korea



Superconducting Magnet Division


Quench Protection Strategy at BNL


BNL has relied on a multi-prong approach for quench protection in a large number of HTS coils/magnets built and tested to date

- 1. Stainless steel (metallic) turn-to-turn insulation to spread energy after the quench
- 2. Inductively coupled copper disks to transfer energy instantaneously out of HTS coils, heat up coils and reduce current to provide extra margin at a critical time
- 3. Sensitive electronics to detect resistive voltage quickly at the pre-quench phase
- 4. Fast energy extraction with electronics that can tolerate high voltage stand-off
- 5. Quench heaters, used in LTS magnets, could be used in HTS also (used at NHMFL)

Note: Some of above methods are associated with energy loss









29

Oct 19, 2015

High Field HTS SMES Coil R. Gupta, ..., BNL

П (124

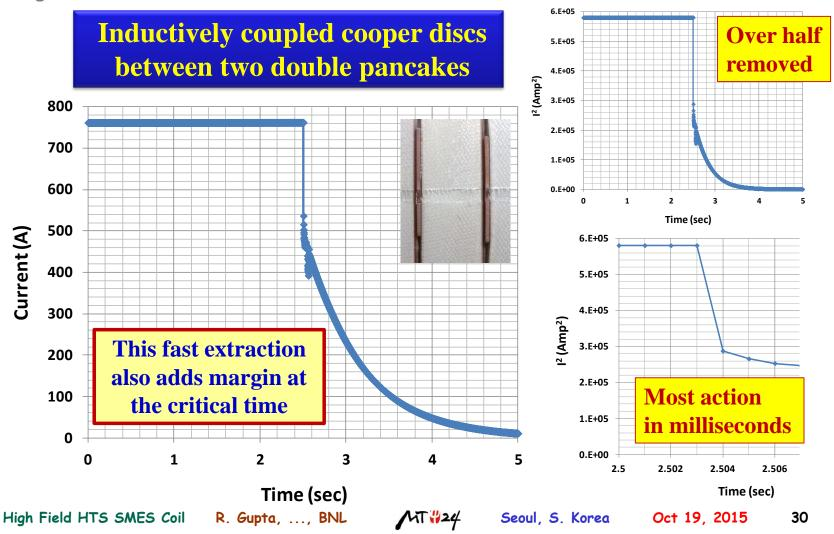
Seoul, S. Korea



Copper Discs for Energy Extraction

Superconducting

Magnet Division





Superconducting Magnet Division_



- ARPA-E SMES provided a unique opportunity for using a large amount of HTS (over 6 km, 12 mm wide SuperPower high strength ReBCO tape) in a demanding 4 K, high field magnet application.
- The goal of achieving 25 T, in a significant aperture (~100 mm) superconducting magnet with large hoop stresses (~400 MPa) and new material was too aggressive to be met in one attempt only.
- Demonstration of a 12.5 T SMES coil at 27 K is highly promising. It exceeded all previous demonstrations. This development should encourage special applications of medium field HTS SMES.
- The incident which terminated the test doesn't reflect a limit of high field HTS technology. There is still significant potential.



Superconducting Magnet Division_

Acknowledgement

- ARPA-E for providing funding for this "high-risk, high reward" R&D.
- VR V. Ramanan (PI for the SMES project) and Eddy Aelozolia of ABB for convertor and providing administrative support.
- BNL management for strong support to the development of quench protection system and success of the overall program.
- Qiang Li for initiating this collaboration. Qiang Li and Vyacheslav Solovyoy for the superconducting switch.
- BNL technicians Glenn Jochen, Sonny Dimaiuta, William McKeon, Ray Ceruti and high school/undergraduate student Eric Evangelou for winding HTS coils and helping in assembling and testing the SMES.
- Drew Hazelton (SuperPower) and Venkat Selvamanickam (University of Houston) for expertise and feedback on the High Temperature Superconductor.

High Field HTS SMES Coil R. Gupta, ..., BNL MT 24 Seoul, S. Korea Oct 19, 2015 32



Superconducting

Magnet Division



High Field HTS SMES Coil R. Gup

R. Gupta, ..., BNL

MT \$24

Seoul, S. Korea




Superconducting

Magnet Division.

Design Parameters of BNL Demonstration Coil

8		
Stored Energy	1.7	MJ
Currrent	700	Amperes
Inductance	7	Henry
Maximum Field	25	Tesla
Operating Temperature	4.2	Kelvin
Overall Ramp Rate	1.2	Amp/sec
Number of Inner Pancakes	28	
Number of Outer Pancakes	18	
Total Number of Pancakes	46	
Inner dia of Inner Pancake	102	mm
Outer dia of Inner Pancake	194	mm
Inner dia of Outer Pancake	223	mm
Outer dia of Outer Pancake	303	mm
Intermediate Support	13	mm
Outer Support	7	mm
Width of Double Pancake	26	mm



High field and big radius create large stresses (~400 MPa)

Oct 19, 2015

High Field HTS SMES Coil R. Gupta, ..., BNL

MT #24

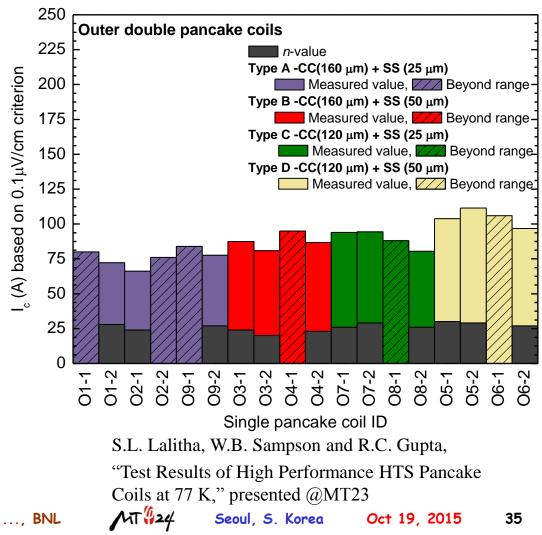
Seoul, S. Korea



Superconducting Magnet Division_

77 K Test of a Series of Double Pancakes (outer)


HTS coils are 100% cold tested at 77 K as a standard QA in all HTS Magnet programs at BNL





Superconducting Magnet Division

Inner and Outer Coils



Inner (in support tube)High Field HTS SMES CoilR. Gupta, ..., BNL








Preparation for the Final Test

Superconducting **Magnet Division**



High Field HTS SMES Coil R. Gupta, ..., BNL